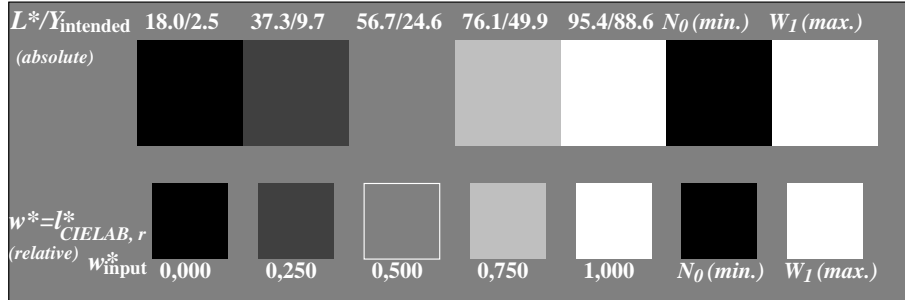
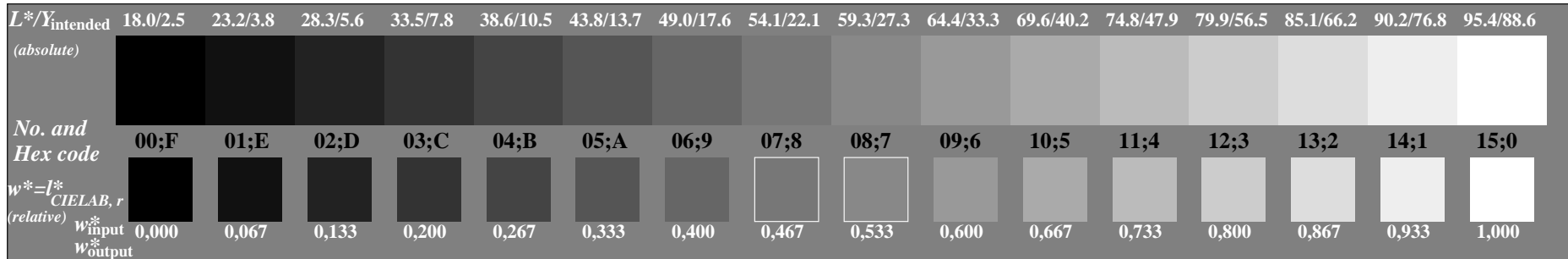
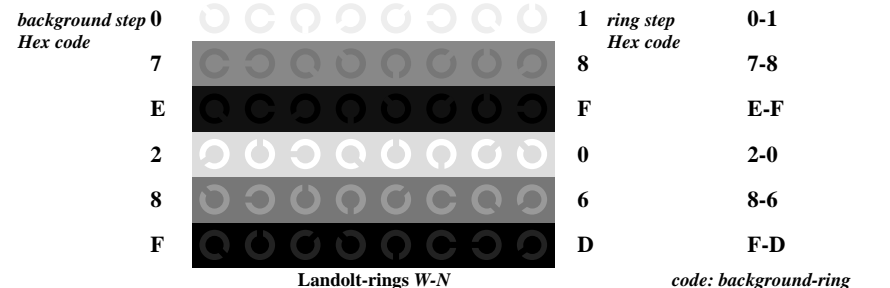
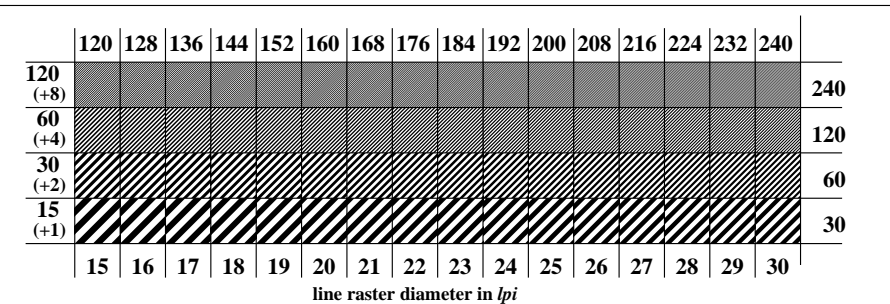



Picture C1: Radial gratings (Siemens-stars) N-W, W-N, N-Z and W-Z; PS operator: *w*lin 1.0 exp setgray*Picture C2: 5 visual equidistant L^* -grey steps + N_0 + W_I ; PS operator: *w*lin 1.0 exp setgray*Picture C3: 16 visual equidistant L^* -grey steps; PS operator: *w*lin 1.0 exp setgray*

ISO/IEC-test chart no. 3 according to

ISO/IEC 15775 and
DIS ISO/IEC 19839-X;input: *w*lin 1.0 exp setgray*
output: *Startup (S) data dependenddepends on Distiller Startup*Picture C4: Landolt-rings W-N; PS operator: *w*lin 1.0 exp setgray*Picture C5: Line raster under 45° (or 135°); PS operator: *w*lin 1.0 exp setgray*Picture C6: Line raster under 90° (or 0°); PS operator: *w*lin 1.0 exp setgray*