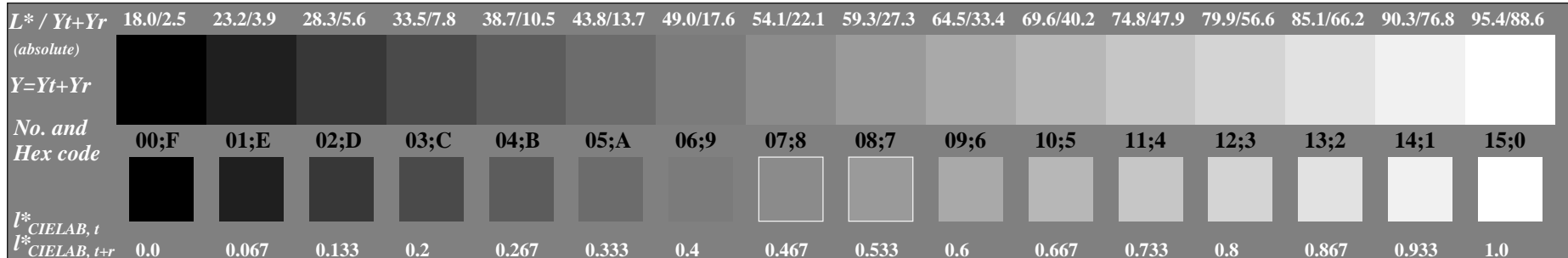




Picture C1: Radial gratings (Siemens-stars) N-W, W-N, N-Z and W-Z; PS oper.: `www*lin 1.0 exp setrgbcolor`



Picture C2: 5 visual equidistant L*-grey steps + N0 + W1; PS operator: `www*lin 1.0 exp setrgbcolor`



Picture C3: 16 visual equidistant L*-grey steps; PS operator: `www*lin 1.0 exp setrgbcolor`

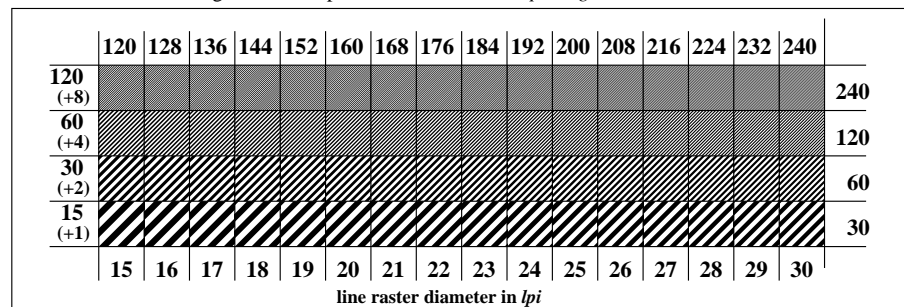
ISO/IEC-test chart no. 3C according to

ISO/IEC 15775 and
DIS ISO/IEC 19839-X;


input: `www*lin 1.0 exp setrgbcolor`
output: *Startup (S) data dependend*



Picture C4: Landolt-rings W-N; PS operator: `www*lin 1.0 exp setrgbcolor`



Picture C5: Line raster under 45° (or 135°); PS operator: `www*lin 1.0 exp setrgbcolor`



Picture C6: Line raster under 90° (or 0°); PS operator: `www*lin 1.0 exp setrgbcolor`