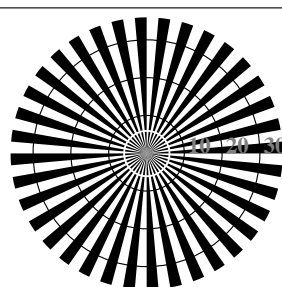
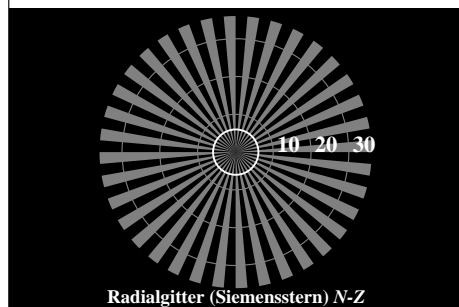


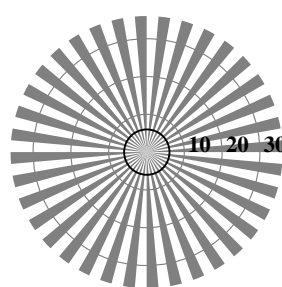
Radialgitter (Siemensstern) N-W



Radialgitter (Siemensstern) W-N



Radialgitter (Siemensstern) N-Z



Radialgitter (Siemensstern) W-Z

Bild C1: Radialgitter (Siemenssterne) N-W, W-N, N-Z und W-Z; PS-Operator: w*lin 1.0 exp setgray

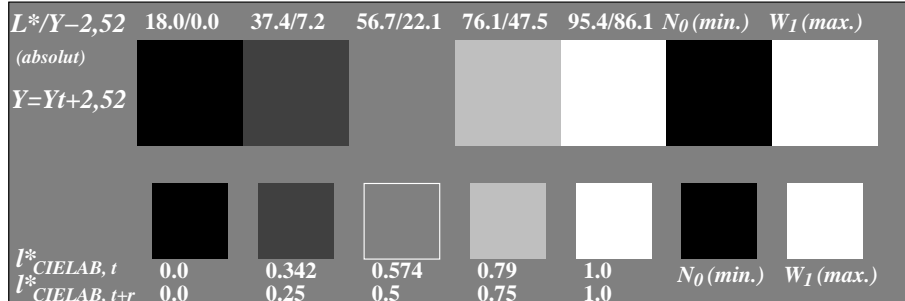


Bild C2: 5 visuell gleichabständige L^* -Graustufen + N_0 + W_1 ; PS-Operator: w*lin 1.0 exp setgray

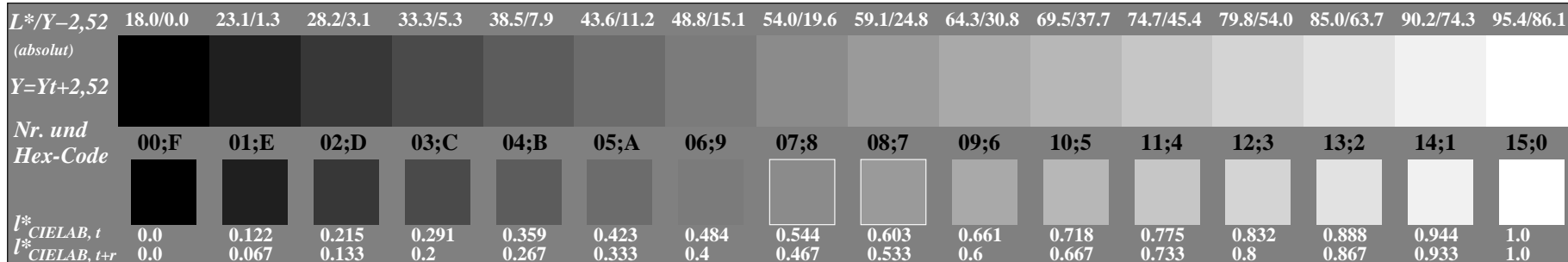


Bild C3: 16 visuell gleichabständige L^* -Graustufen; PS-Operator: w*lin 1.0 exp setgray

ISO/IEC-Prüfvorlage Nr. 3B nach

ISO/IEC 15775 und input: w*lin 1.0 exp setgray
DIS ISO/IEC 19839-X; output: w*lin 1.0 exp setgray




Bild C4: Landoltringe W-N; PS-Operator: w*lin 1.0 exp setgray

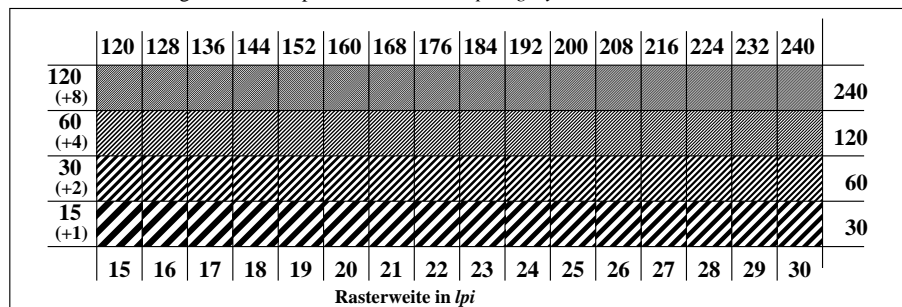


Bild C5: Linienraster unter 45° (oder 135°); PS-Operator: w*lin 1.0 exp setgray

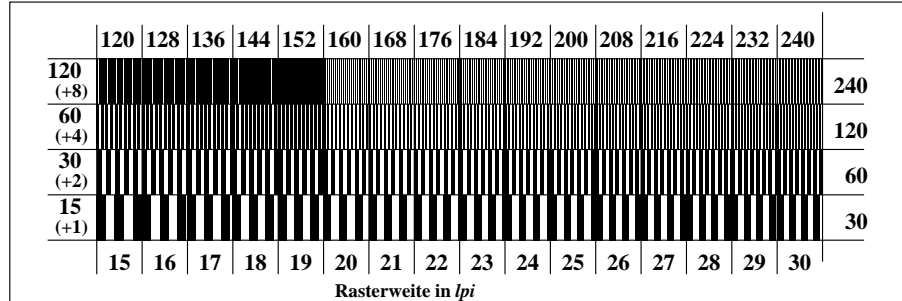


Bild C6: Linienraster unter 90° (oder 0°); PS-Operator: w*lin 1.0 exp setgray