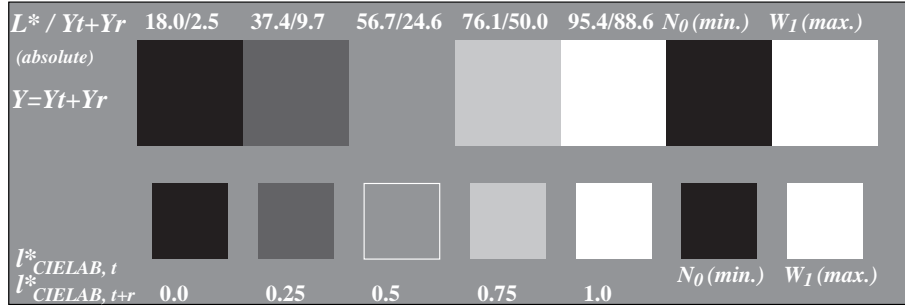
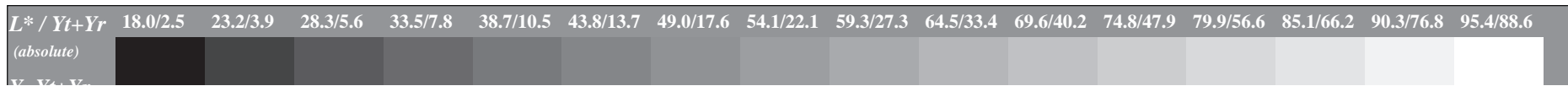


Picture C1: Radial gratings (Siemens-stars) N-W, W-N, N-Z and W-Z; PS oper.: 000n\*lin 1.0 exp setcmykcolor



Picture C2: 5 visual equidistant  $L^*$ -grey steps +  $N_0$  +  $W_I$ ; PS operator: 000n\*lin 1.0 exp setcmykcolor



Picture C3: 16 visual equidistant  $L^*$ -grey steps; PS operator: 000n\*lin 1.0 exp setcmykcolor; use file www.bam.de/KE86/10A/A86E00SA.PS or /A86E00SP.PS/.PDF for DPS or PDF systems to complete the figure

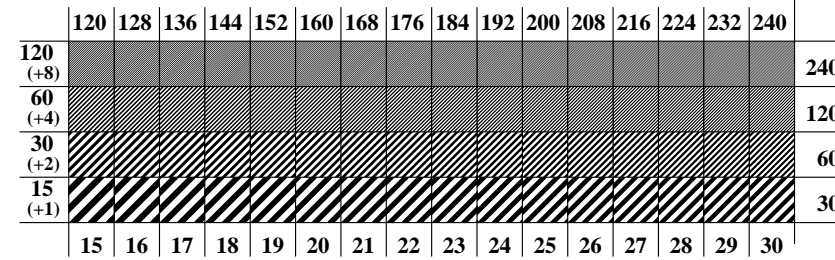
ISO/IEC-test chart no. 3A according to ISO/IEC 15775 and input: 000n\*lin 1.0 exp setcmykcolor  
DIS ISO/IEC 19839-X; output: Startup (S) data dependend

background step 0		1 ring step	0-1
Hex code		Hex code	
7		8	7-8
E		F	E-F
2		0	2-0
8		6	8-6
F		D	F-D

Landolt-rings W-N

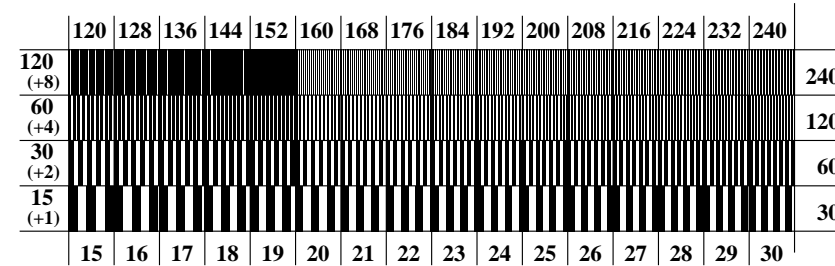
code: background-ring

Picture C4: Landolt-rings W-N; PS operator: 000n\*lin 1.0 exp setcmykcolor



line raster diameter in lpi

Picture C5: Line raster under 45° (or 135°); PS operator: 000n\*lin 1.0 exp setcmykcolor



line raster diameter in lpi

Picture C6: Line raster under 90° (or 0°); PS operator: 000n\*lin 1.0 exp setcmykcolor