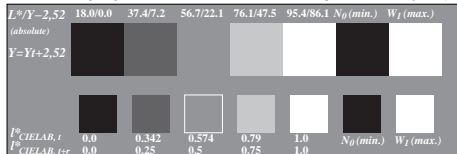



Picture C1: Radial gratings (Siemens-stars) N-W, W-N, N-Z and W-Z; PS oper.: 000n*lin 1.0 exp setcmykcolor

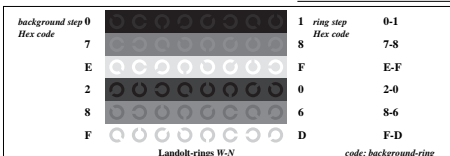


Picture C2: 5 visual equidistant L^* -grey steps + N_0 + W_1 ; PS operator: 000n*lin 1.0 exp setcmykcolor

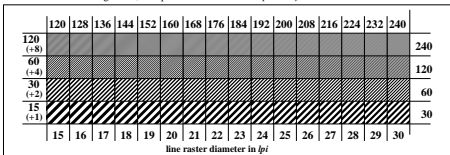


Picture C3: 16 visual equidistant L^* -grey steps; PS operator: 000n*lin 1.0 exp setcmykcolor; use file www.bam.de/IE86/10B/B86E00N1.PS/ or [B86E00NP.PS/PDF](http://www.bam.de/IE86/10B/B86E00NP.PS/) for DPS or PDF systems to complete the figure

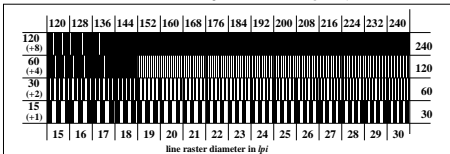
ISO/IEC-test chart no. 3B according to ISO/IEC 15775 and DIS ISO/IEC 19839-X; input: 000n*lin 1.0 exp setcmykcolor
output: 000n*lin 1.0 exp setcmykcolor



Picture C4: Landolt-rings W-N; PS operator: 000n*lin 1.0 exp setcmykcolor



Picture C5: Line raster under 45° (or 135°); PS operator: 000n*lin 1.0 exp setcmykcolor



Picture C6: Line raster under 90° (or 0°); PS operator: 000n*lin 1.0 exp setcmykcolor