

Input and output:

Colorimetric Offset Reflective System ORS20_95a
data for any colour:

u^* and number $no.$ = 00 .. 15

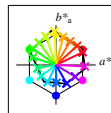
elementary hue text according to CIE R1-47:2009

u^*16 hues $r00j$, $r25j$, ..., $b75r$

Experimental evaluation of the relative whiteness w^*
and of the relative blackness n^* of the 16

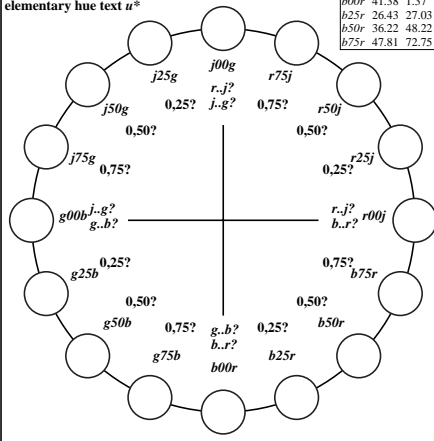
RECS colour samples. Comparison with the achromatic
colours White W and Black N

ORS20_95a; adapted (a) CIELAB data						
u^*	$L^*=L^*_a$	a^*_a	b^*_a	$C^*_{ab,a}$	$h^*_{ab,a}$	d^*
$r00j$	47.06	67.41	32.12	74.67	25	$m84d$
$r25j$	53.95	53.38	48.38	72.04	42	$o17y$
$r50j$	63.6	35.87	59.45	69.43	59	$o42y$
$r75j$	73.37	18.14	70.66	72.95	76	$o68y$
$j00g$	85.24	-3.4	84.28	84.35	92	$o93y$
$j25g$	78.53	-25.99	72.23	76.76	110	$y24i$
$j50g$	68.25	-42.61	56.0	70.37	127	$y55i$
$j75g$	58.73	-57.99	40.99	71.02	145	$y85i$
$g00b$	55.66	-58.35	18.71	61.27	162	$i12c$
$g25b$	58.18	-46.2	-7.82	46.86	190	$i45c$
$g50b$	60.08	-37.02	-27.87	46.34	217	$i78c$
$g75b$	55.21	-20.63	-42.98	47.67	244	$i16v$
$b00r$	41.38	1.37	-45.05	45.07	272	$c58v$
$b25r$	26.43	27.03	-46.5	53.78	300	$v03m$
$b50r$	36.22	48.22	-29.42	56.48	329	$v54m$
$b75r$	47.81	72.75	-3.76	72.85	357	$m10e$



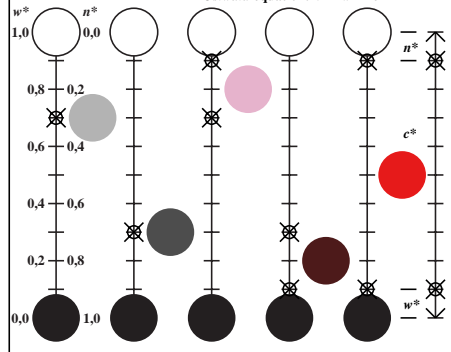
ORS20_95a; adapted (a) CIELAB data						
Name	$L^*=L^*_a$	a^*_a	b^*_a	$C^*_{ab,a}$	$h^*_{ab,a}$	
O _{Ma}	46.89	66.19	40.28	77.48	31	
Y _{Ma}	88.66	-9.62	88.21	88.73	96	
L _{Ma}	54.22	-65.29	33.87	73.56	153	
C _{Ma}	61.43	-30.53	-42.04	51.96	234	
V _{Ma}	25.93	25.95	-47.37	54.01	299	
M _{Ma}	47.92	73.53	-9.02	74.08	353	
N _{Ma}	20.41	0.0	0.0	0.0	0	
W _{Ma}	94.64	0.0	0.0	0.0	0	
R _{CIE}	39.92	58.74	27.99	65.07	25	
J _{CIE}	81.26	-2.89	71.56	71.62	92	
G _{CIE}	52.23	-42.42	13.6	44.55	162	
B _{CIE}	30.57	1.41	-46.47	46.49	272	

elementary hue text u^*



Evaluation of (mark only one of three possibilities):
relative blackness n^* and relative whiteness w^*
relative blackness n^* and relative chroma c^*
relative whiteness w^* and relative chroma c^*
example mark

Ostwald equation: $n^* + w^* + c^* = 1$



IE270-7N, 1. It is recommended to place the mask IE270-7X.PDF with 16 holes on top of the 16 colour samples of the RECS hue circle and to use the recommended form IE270-7X.PDF for the visual evaluation