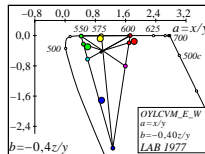
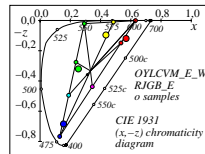


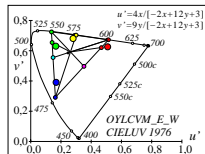
JE570-1, Colours in (x,y) chromaticity diagram



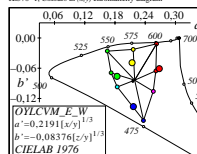
JE570-2, Colours in (a,b) chromaticity diagram



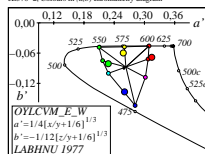
JE571-1, Colours in (x,z) chromaticity diagram



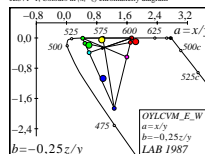
JE571-2, Colours in (u',v') chromaticity diagram




JE570-3, Colours in (a',b') colour diagram



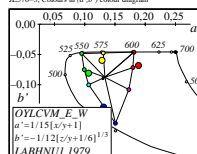
JE570-4, Colours in (a',b') colour diagram



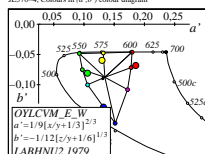
JE571-3, Colours in (a,b) chromaticity diagram



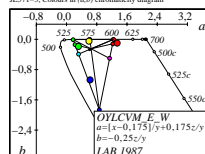
JE571-4, Colours in (a,b) chromaticity diagram



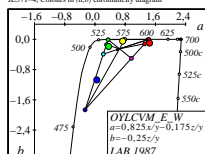
JE570-5, Colours in (a',b') colour diagram



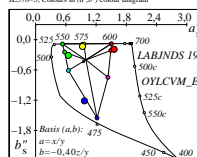
JE570-6, Colours in (a',b') colour diagram




JE571-5, Colours in (a,b) chromaticity diagram



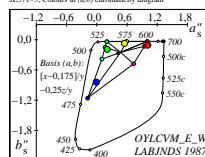
JE571-6, Colours in (a,b) chromaticity diagram



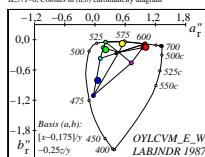
JE570-7, Colours in (a'',b'') colour diagram



JE570-8, Colours in (a'',b'') colour diagram



JE571-7, Colours in (a'',b'') colour diagram



JE571-8, Colours in (a'',b'') colour diagram

TUB-test chart no. JE57; Colour and chromaticity diagrams  
Broad band optimal and CIE colours for CIE illuminant E

input: **rgb setrgbcolor**  
output: no change compared to input