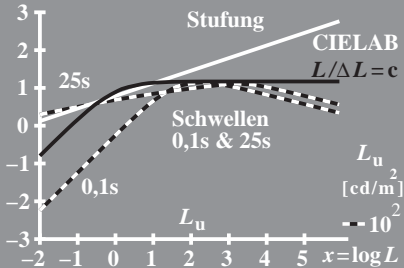


$$\log (L / \Delta L) = \log (L / |L_2 - L_1|)$$

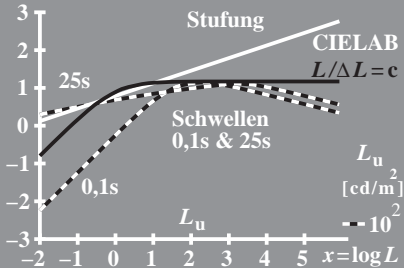


0-003130-L0

0-003130-F0

MG591-70, B4_30

$$\log (L / \Delta L) = \log (L / |L_2 - L_1|)$$

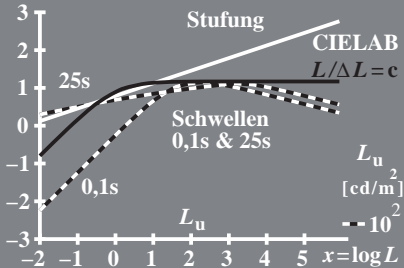


0-013130-L0

0-013130-F0

MG591-71, B4_30

$$\log (L / \Delta L) = \log (L / |L_2 - L_1|)$$

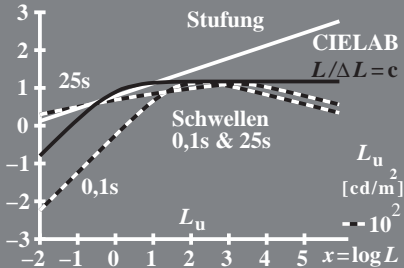


0-103130-L0

0-103130-F0

MG591-72, B4_30

$$\log (L / \Delta L) = \log (L / |L_2 - L_1|)$$



0-113130-L0

0-113130-F0

MG591-73, B4_30