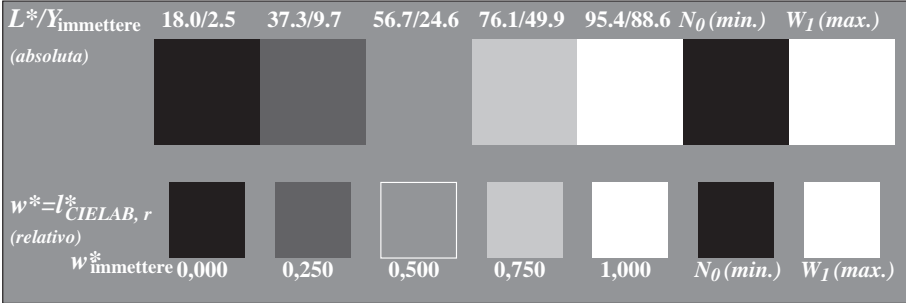
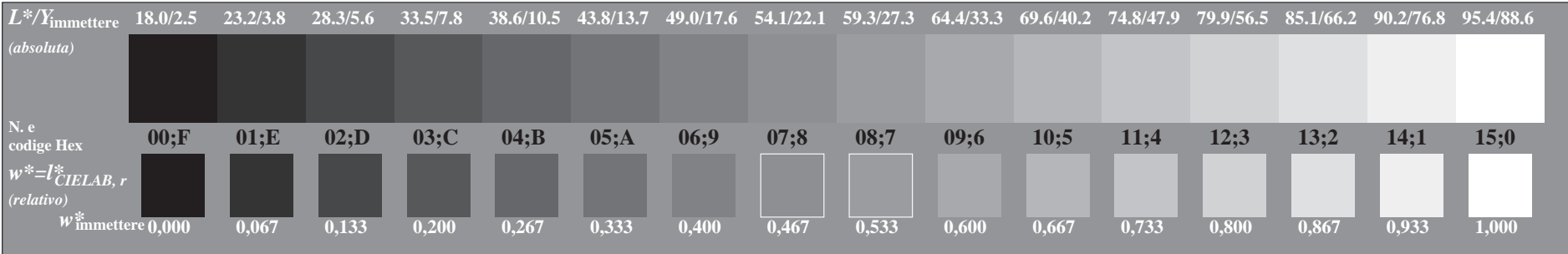


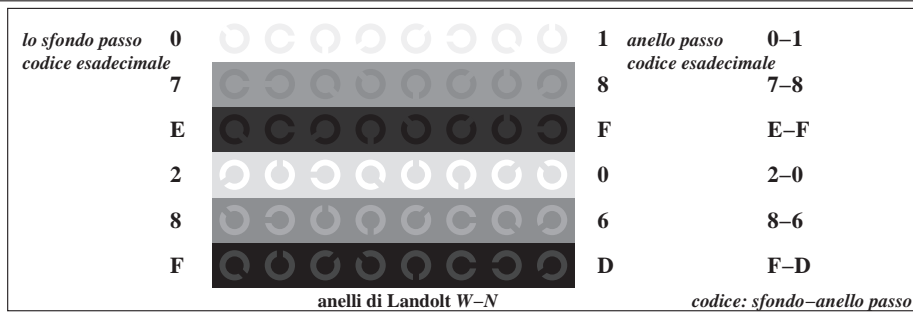
TI730-3, Fig. C1Wd: Elemento A: reticoli radiali N-W, W-N, N-Z i W-Z; PS operator: *rgb/cmy0*



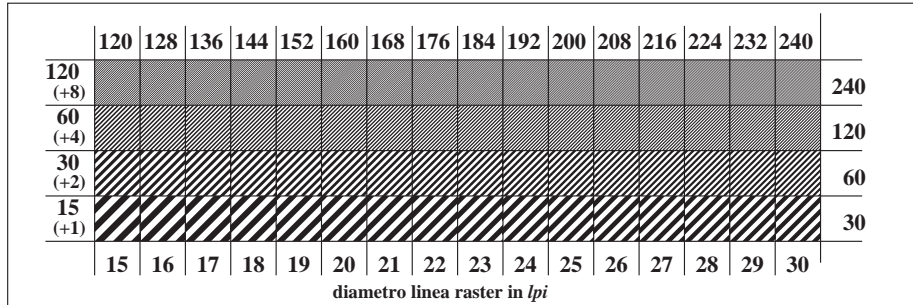
TI730-5, Fig. C2Wd: Elemento B: 5 equidistante L^* grigio passi + N_0 + W_I ; PS operator: *rgb/cmy0*




TI730-7, Fig. C3Wd: Elemento C: 16 equidistante L^* grigio passi; PS operator: *rgb/cmy0*



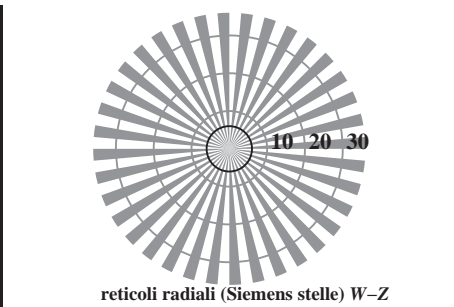
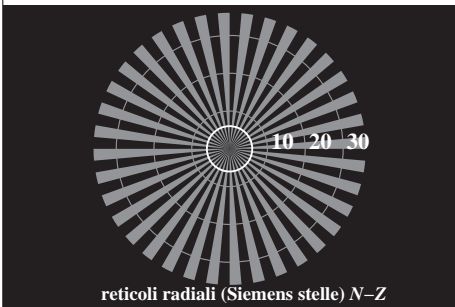
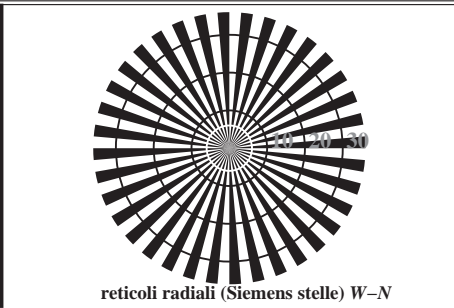
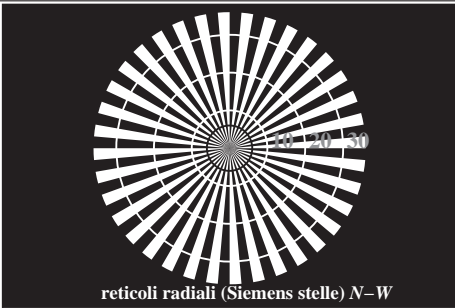
TI731-1, Fig. C4Wd: Elemento D: anelli di Landolt W-N; PS operator: *rgb/cmy0*



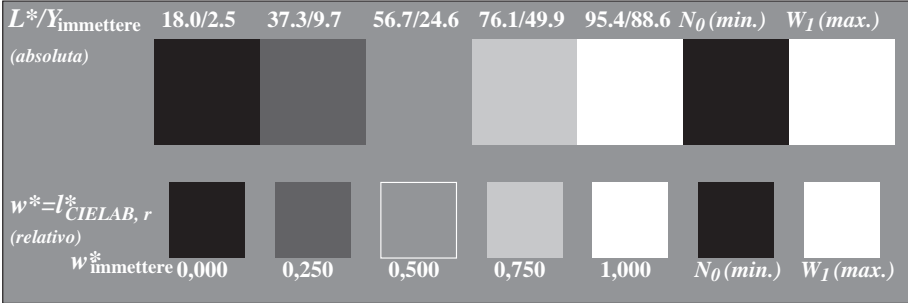
TI731-3, Fig. C5Wd: Elemento E: Linea raster a 45° (o 135°) gradi; PS operator: *rgb/cmy0*



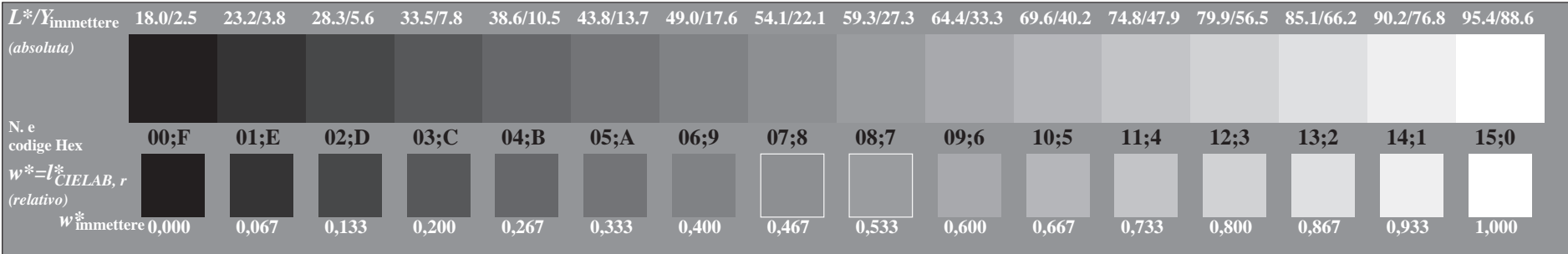
TI731-5, Fig. C6Wd: Elemento F: Linea raster a 90° (o 180°) gradi; PS operator: *rgb/cmy0*



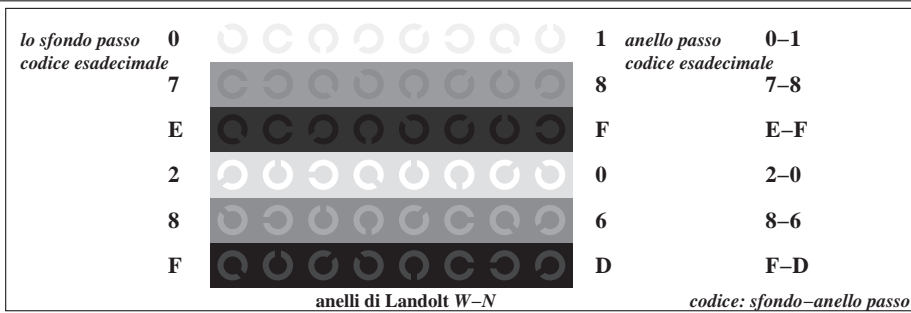
TI730-3, Fig. C1We: Elemento A: reticoli radiali N-W, W-N, N-Z i W-Z; PS operator: *rgb/cmy0*



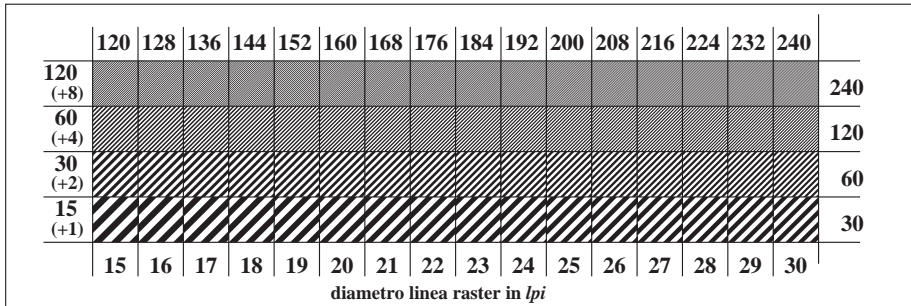
TI730-5, Fig. C2We: Elemento B: 5 equidistante L^* grigio passi + N_0 + W_I ; PS operator: *rgb/cmy0*




TI730-7, Fig. C3We: Elemento C: 16 equidistante L^* grigio passi; PS operator: *rgb/cmy0*




TI731-1, Fig. C4We: Elemento D: anelli di Landolt W-N; PS operator: *rgb/cmy0*



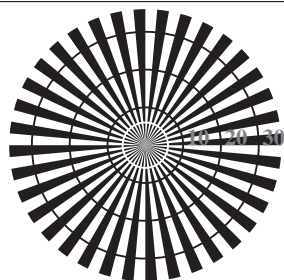
TI731-3, Fig. C5We: Elemento E: Linea raster a 45° (o 135°) gradi; PS operator: *rgb/cmy0*



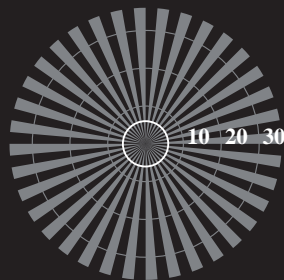
TI731-5, Fig. C6We: Elemento F: Linea raster a 90° (o 180°) gradi; PS operator: *rgb/cmy0*



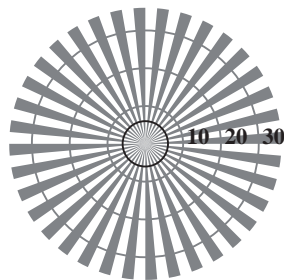
reticoli radiali (Siemens stelle) N-W



reticoli radiali (Siemens stelle) W-N

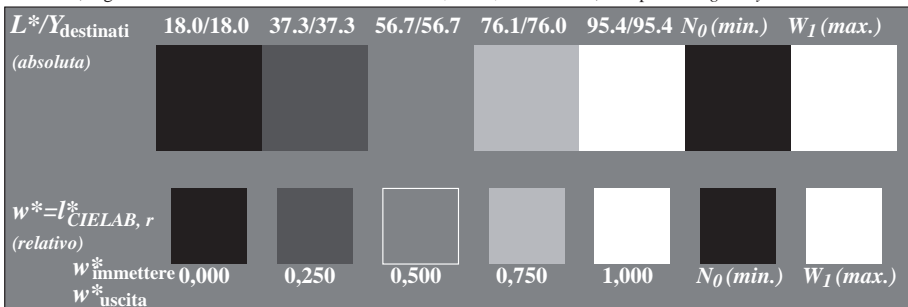


reticoli radiali (Siemens stelle) N-Z

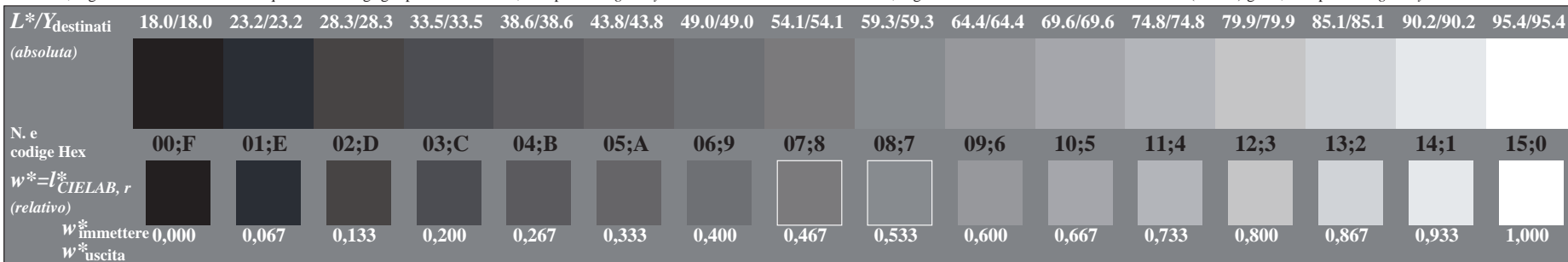


reticoli radiali (Siemens stelle) W-Z


TI730-3, Fig. C1Wdd: Elemento A: reticoli radiali N-W, W-N, N-Z i W-Z; PS operator: *rgb/cmy0*



TI730-5, Fig. C2Wdd: Elemento B: 5 equidistante L^* grigio passi + N_0 + W_I ; PS operator: *rgb/cmy0*

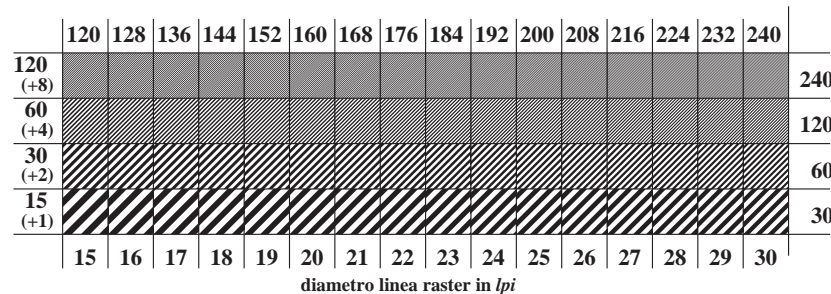


TI730-7, Fig. C3Wdd: Elemento C: 16 equidistante L^* grigio passi; PS operator: *rgb/cmy0*

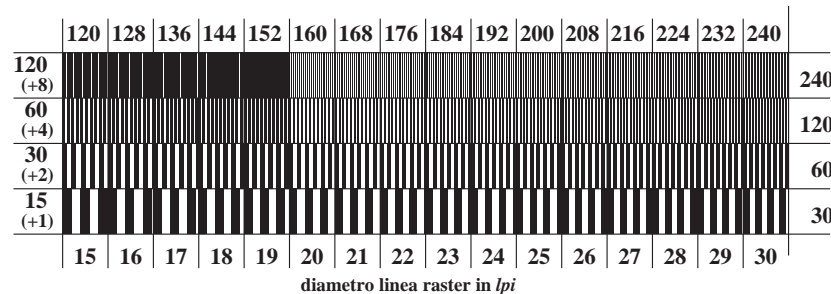


codice: sfondo-anello passo


TI731-1, Fig. C4Wdd: Elemento D: anelli di Landolt W-N; PS operator: *rgb/cmy0*



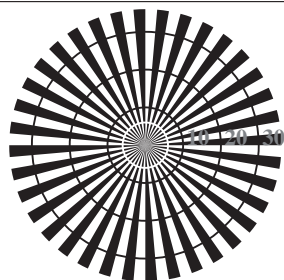
TI731-3, Fig. C5Wdd: Elemento E: Linea raster a 45° (o 135°) gradi; PS operator: *rgb/cmy0*



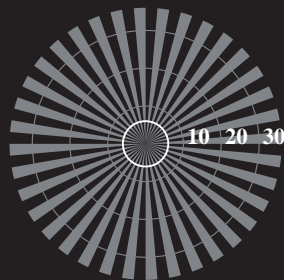
TI731-5, Fig. C6Wdd: Elemento F: Linea raster a 90° (o 180°) gradi; PS operator: *rgb/cmy0*



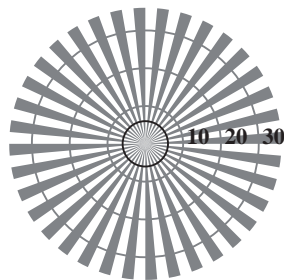
reticoli radiali (Siemens stelle) N-W



reticoli radiali (Siemens stelle) W-N

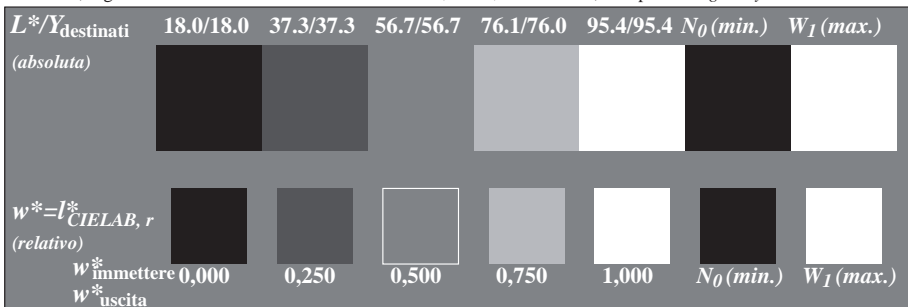


reticoli radiali (Siemens stelle) N-Z

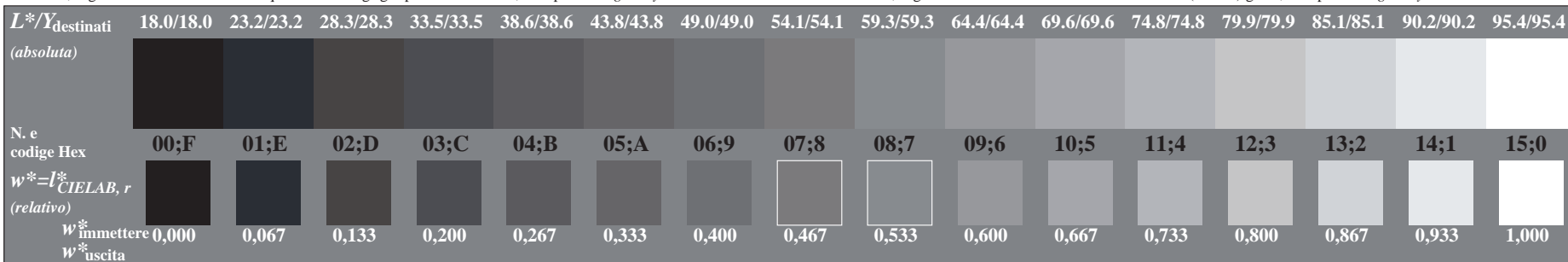


reticoli radiali (Siemens stelle) W-Z

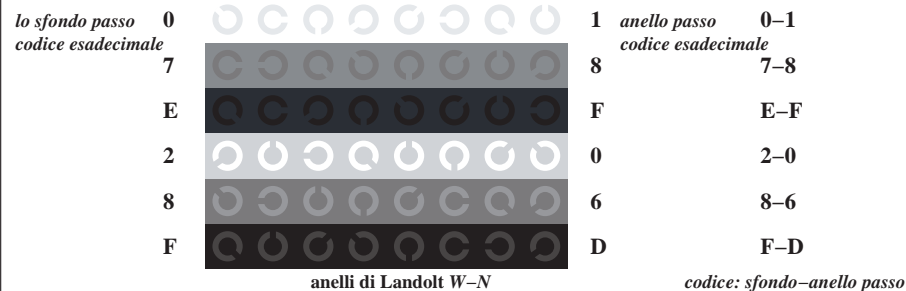
TI730-3, Fig. C1Wde: Elemento A: reticoli radiali N-W, W-N, N-Z i W-Z; PS operator: *rgb/cmy0*



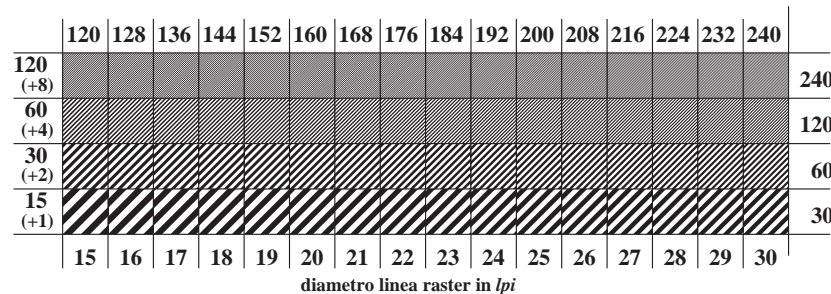
TI730-5, Fig. C2Wde: Elemento B: 5 equidistante L^* grigio passi + N_0 + W_I ; PS operator: *rgb/cmy0*



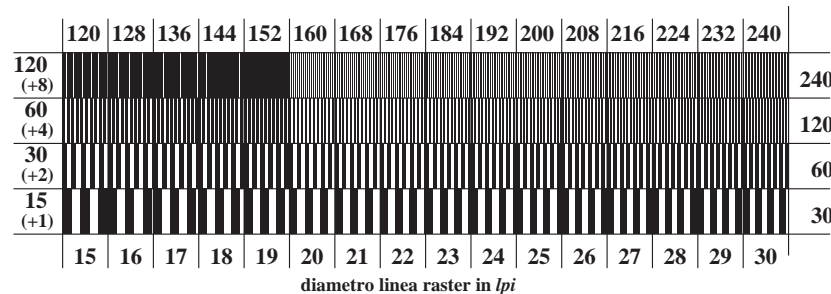
TI730-7, Fig. C3Wde: Elemento C: 16 equidistante L^* grigio passi; PS operator: *rgb/cmy0*



TI731-1, Fig. C4Wde: Elemento D: anelli di Landolt W-N; PS operator: *rgb/cmy0*



TI731-3, Fig. C5Wde: Elemento E: Linea raster a 45° (o 135°) gradi; PS operator: *rgb/cmy0*



TI731-5, Fig. C6Wde: Elemento F: Linea raster a 90° (o 180°) gradi; PS operator: *rgb/cmy0*